109 B*A*SE

Cast iron base composed of round ballast, column in round sections, "star" cross in die-cast aluminum or dial in aluminum for glass tops.

STANDARD HEIGHTS

dimensions in millimeters







Standard finishes



03. Orange Peel Effect Black

Industrial paintings



09. Corten, 10. Rust, 11. Graphite Grey, 12. Coal Black, 13. Gunmetal, 14. Burnished Steel

Special finishes



- 05. Wrinkle White,
- 06. Wrinkle Cappuccino,
- 07. Wrinkle Grey,
- 08. Orange Peel Aluminum

Standard wood finishes



01. Natural, 02. Coffe Brown, 03. Nutmeg



Special PF wood finishes



04. White Alabaster, 05. Rock Gray

TECHNICAL FEATURES

- Fusion ballast of cast iron painted with epoxy dust
- Column of painted steel with epoxy dust
- "Star" cross in die-cast aluminium
- Aluminium plate for glass tops
- 4 PE caps

EXTRAS

- Adjustable feet on request
- Painting in any RAL color
- Exterior outdoor finishing *
- Transparent polyester coating, anti-fingerprint and matt effect
- Single base cardboard packaging
- DREAM FOOTREST FOR BASE H 1080 MM



^{*} see "Warranty, cleaning and maintenance of the products, use and placement of the products"

III BASE

Cast iron base composed of round ballast, column in round sections, "star" cross in die-cast aluminum or dial in aluminum for glass tops.

STANDARD HEIGHTS

dimensions in millimeters







Standard finishes

03

03. Orange Peel Effect Black

Industrial paintings



09. Corten, 10. Rust, 11. Graphite Grey, 12. Coal Black, 13. Gunmetal, 14. Burnished Steel

Special finishes



05. Wrinkle White,

06. Wrinkle Cappuccino,

07. Wrinkle Grey,

08. Orange Peel Aluminum

SOLID BEECH WOOD TUBE FOR 730 MM HIGH BASE

Standard wood finishes



01. Natural, 02. Coffe Brown, 03. Nutmeg



Special PF wood finishes



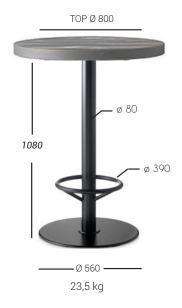
04. White Alabaster, 05. Rock Gray

TECHNICAL FEATURES

- Fusion ballast of cast iron painted with epoxy dust
- Column of painted steel with epoxy dust
- "Star" cross in die-cast aluminium
- Aluminium plate for glass tops
- 4 PE caps

EXTRAS

- Adjustable feet on request
- Painting in any RAL color
- Exterior outdoor finishing *
- Transparent polyester coating, anti-fingerprint and matt effect
- Single base cardboard packaging
- DREAM FOOTREST FOR BASE H 1080 MM




^{*} see "Warranty, cleaning and maintenance of the products, use and placement of the products"

110 BASE

Cast iron base composed of square ballast, column in round sections, "star" cross in die-cast aluminum or dial in aluminum for glass tops.

STANDARD HEIGHTS

dimensions in millimeters







Standard finishes

03

03. Orange Peel Effect Black

Industrial paintings



09. Corten, 10. Rust, 11. Graphite Grey, 12. Coal Black, 13. Gunmetal, 14. Burnished Steel

Special finishes



- 05. Wrinkle White,
- 06. Wrinkle Cappuccino,
- 07. Wrinkle Grey,
- 08. Orange Peel Aluminum

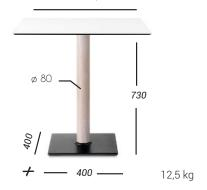
SOLID BEECH WOOD TUBE FOR 730 MM HIGH BASE

TOP 700 x 700 / 800 x 800 *

Standard wood finishes



01. Natural, 02. Coffe Brown, 03. Nutmeg



Special PF wood finishes



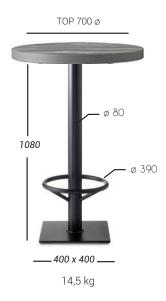
04. White Alabaster, 05. Rock Gray

TECHNICAL FEATURES

- Fusion ballast of cast iron painted with epoxy dust
- Column of painted steel with epoxy dust
- "Star" cross in die-cast aluminium
- Aluminium plate for glass tops
- 4 PE caps

EXTRAS

- Adjustable feet on request
- Painting in any RAL color
- Exterior outdoor finishing *
- Transparent polyester coating, anti-fingerprint and matt effect
- Single base cardboard packaging
- DREAM FOOTREST FOR BASE H 1080 MM



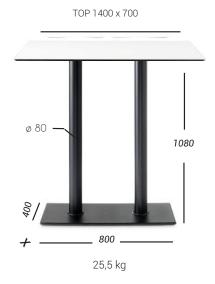
^{*} see "Warranty, cleaning and maintenance of the products, use and placement of the products"

105 B*A*SE

Cast iron base composed of rectangular ballast, columns in round sections, "star" cross in die-cast aluminum or dial in aluminum for glass tops.

STANDARD HEIGHTS

dimensions in millimeters







Standard finishes

03

03. Orange Peel Effect Black

Industrial paintings



09. Corten, 10. Rust, 11. Graphite Grey, 12. Coal Black, 13. Gunmetal, 14. Burnished Steel

Special finishes



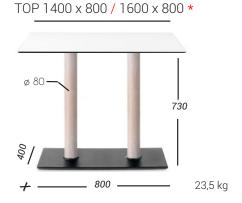
- 05. Wrinkle White,
- 06. Wrinkle Cappuccino,
- 07. Wrinkle Grey,
- 08. Orange Peel Aluminum

SOLID BEECH WOOD TUBES FOR 730 MM HIGH BASE

Standard wood finishes



01. Natural, 02. Coffe Brown, 03. Nutmeg



Special PF wood finishes



04. White Alabaster, 05. Rock Gray

TECHNICAL FEATURES

- Fusion ballast of cast iron painted with epoxy dust
- Columns of painted steel with epoxy dust
- "Star" cross in die-cast aluminium
- Aluminium plate for glass tops
- 4 PE caps

EXTRAS

- Adjustable feet on request
- Painting in any RAL color
- Exterior outdoor finishing *
- Transparent polyester coating, anti-fingerprint and matt effect
- Single base cardboard packaging

* see "Warranty, cleaning and maintenance of the products, use and placement of the products"

N.B: top measurements are indicative or recommended by PF STILE N.B: the woods may undergo variations of tone from production to production