102 B*A*SE

Cast iron base composed of round ballast, column in round sections, "star" cross in die-cast aluminum or dial in aluminum for glass tops.

STANDARD HEIGHTS

dimensions in millimeters







Standard finishes



03. Orange Peel Effect Black

Industrial paintings



09. Corten, 10. Rust, 11. Graphite Grey, 12. Coal Black, 13. Gunmetal, 14. Burnished Steel

Special finishes



- 05. Wrinkle White,
- 06. Wrinkle Cappuccino,
- 07. Wrinkle Grey,
- 08. Orange Peel Aluminum

Standard wood finishes



01. Natural, 02. Coffe Brown,

03. Nutmeg



Special PF wood finishes



04. White Alabaster, 05. Rock Gray

TECHNICAL FEATURES

- Fusion ballast of cast iron painted with epoxy dust
- Column of painted steel with epoxy dust
- "Star" cross in die-cast aluminium
- Aluminium plate for glass tops
- 4 PE caps

- Adjustable feet on request
- Painting in any RAL color
- Exterior outdoor finishing *
- Transparent polyester coating, anti-fingerprint and matt effect
- Sinale base cardboard packaaina
- DREAM FOOTREST FOR BASE H 1080 MM



^{*} see "Warranty, cleaning and maintenance of the products, use and placement of the products"

600 B*A*SE

Cast iron base composed of round ballast, column in round sections, "star" cross in die-cast aluminum or dial in aluminum for glass tops.

STANDARD HEIGHTS

dimensions in millimeters







Standard finishes



03. Orange Peel Effect Black

Industrial paintings



09. Corten, 10. Rust, 11. Graphite Grey, 12. Coal Black, 13. Gunmetal, 14. Burnished Steel

Special finishes



- 05. Wrinkle White,
- 06. Wrinkle Cappuccino,
- 07. Wrinkle Grey,
- 08. Orange Peel Aluminum

SOLID BEECH WOOD TUBE FOR 730 MM HIGH BASE

Standard wood finishes



01. Natural, 02. Coffe Brown, 03. Nutmeg



Special PF wood finishes



04. White Alabaster, 05. Rock Gray

TECHNICAL FEATURES

- Fusion ballast of cast iron painted with epoxy dust
- Column of painted steel with epoxy dust
- "Star" cross in die-cast aluminium
- Aluminium plate for glass tops
- 4 PE caps

- Adjustable feet on request
- Painting in any RAL color
- Exterior outdoor finishing *
- Transparent polyester coating, anti-fingerprint and matt effect
- Single base cardboard packaging
- DREAM FOOTREST FOR BASE H 1080 MM



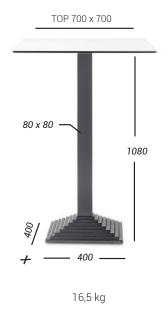
^{*} see "Warranty, cleaning and maintenance of the products, use and placement of the products"

103 B*A*SE


Cast iron base composed of square ballast, column in square sections, "star" cross in die-cast aluminum or dial in aluminum for glass tops.

STANDARD HEIGHTS

dimensions in millimeters







Standard finishes

03

03. Orange Peel Effect Black

Industrial paintings













Special finishes



- 05. Wrinkle White,
- 06. Wrinkle Cappuccino,
- 07. Wrinkle Grey,
- 08. Orange Peel Aluminum

09. Corten, 10. Rust, 11. Graphite Grey, 12. Coal Black, 13. Gunmetal, 14. Burnished Steel

SOLID BEECH WOOD TUBE FOR 730 MM HIGH BASE

Standard wood finishes



01. Natural, 02. Coffe Brown,

03. Nutmeg

TOP 800 x 800 80 x 80 730 400 15 kg

Special PF wood finishes



04. White Alabaster, 05. Rock Gray

TECHNICAL FEATURES

- Fusion ballast of cast iron painted with epoxy dust
- Column of painted steel with epoxy dust
- "Star" cross in die-cast aluminium
- Aluminium plate for glass tops
- 4 PE caps

EXTRAS

- Adjustable feet on request
- Painting in any RAL color
- Exterior outdoor finishing *
- Transparent polyester coating, anti-fingerprint and matt effect
- Single base cardboard packaging

N.B: top measurements are indicative or recommended by PF STILE N.B: the woods may undergo variations of tone from production to production

^{*} see "Warranty, cleaning and maintenance of the products, use and placement of the products"

401 BASE

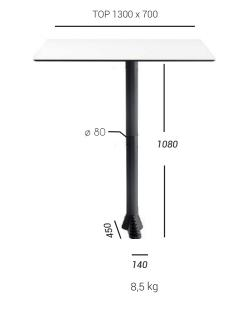
Base in cast iron composed of a column in round sections and "star" cross in die-cast aluminum.

STANDARD HEIGHTS

dimensions in millimeters



80



Standard finishes



03. Orange Peel Effect Black

Special finishes 05

06

05. Wrinkle White,

06. Wrinkle Cappuccino,

07. Wrinkle Grey,

08. Orange Peel Aluminum

Industrial paintings



09. Corten, 10. Rust, 11. Graphite Grey, 12. Coal Black, 13. Gunmetal, 14. Burnished Steel

07

TECHNICAL FEATURES

- Fusion ballast of cast iron paintedwith epoxy dust
- Column of painted steel with epoxy dust
- "Star" cross in die-cast aluminium
- 4 PE caps

- Adjustable feet on request
- Painting in any RAL color
- Exterior outdoor finishing *
- Transparent polyester coating, anti-fingerprint and matt effect
- Single base cardboard packaging

^{*} see "Warranty, cleaning and maintenance of the products, use and placement of the products"

402 B*A*SE

Base 402 in cast iron composed of two base with two columns in round sections, connected by an iron tube, "star" cross in die-cast aluminum.

STANDARD HEIGHTS

dimensions in millimeters



15 kg

Standard finishes



03. Orange Peel Effect Black

Special finishes



- 05. Wrinkle White,
- 06. Wrinkle Cappuccino,
- 07. Wrinkle Grey,
- 08. Orange Peel Aluminum

Industrial paintings



09. Corten, 10. Rust, 11. Graphite Grey, 12. Coal Black, 13. Gunmetal, 14. Burnished Steel

TECHNICAL FEATURES

- Fusion ballast of cast iron paintedwith epoxy dust
- Columns of painted steel with epoxy dust
- "Star" cross in die-cast aluminium
- 8 PE caps

- Adjustable feet on request
- Painting in any RAL color
- Exterior outdoor finishing *
- Transparent polyester coating, anti-fingerprint and matt effect
- Single base cardboard packaging

^{*} see "Warranty, cleaning and maintenance of the products, use and placement of the products"