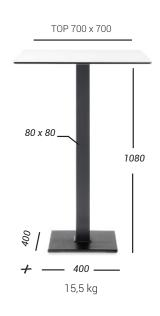
# 110Q BASE


Cast iron base composed of square ballast, column in square sections, "star" cross in die-cast aluminum or dial in aluminum for glass tops.

# STANDARD HEIGHTS

dimensions in millimeters







### Standard finishes

03

03. Orange Peel Effect Black

## Industrial paintings













### Special finishes



- 05. Wrinkle White,
- 06. Wrinkle Cappuccino,
- 07. Wrinkle Grey,
- 08. Orange Peel Aluminum

<sup>\*</sup> see "Warranty, cleaning and maintenance of the products, use and placement of the products"

#### SOLID BEECH WOOD TUBE FOR 750 MM HIGH BASE

#### Standard wood finishes



01. Natural, 02. Coffe Brown, 03. Nutmeg



Special PF wood finishes



04. White Alabaster, 05. Rock Gray

# TECHNICAL FEATURES

- Fusion ballast of cast iron painted with epoxy dust
- Column of painted steel with epoxy dust
- "Star" cross in die-cast aluminium
- Aluminium plate for glass tops
- 4 PE caps

## **EXTRAS**

- Adjustable feet on request
- Painting in any RAL color
- Exterior outdoor finishing \*
- Transparent polyester coating, anti-fingerprint and matt effect
- Single base cardboard packaging

<sup>\*</sup> see "Warranty, cleaning and maintenance of the products, use and placement of the products"

# 110BQ BASE

Cast iron base composed of square ballast, column in square sections, "star" cross in die-cast aluminum or dial in aluminum for glass tops.

# STANDARD HEIGHTS

dimensions in millimeters







### Standard finishes

03

03. Orange Peel Effect Black

## Industrial paintings



09. Corten, 10. Rust, 11. Graphite Grey, 12. Coal Black, 13. Gunmetal, 14. Burnished Steel

### Special finishes



- 05. Wrinkle White,
- 06. Wrinkle Cappuccino,
- 07. Wrinkle Grey,
- 08. Orange Peel Aluminum

#### SOLID BEECH WOOD TUBE FOR 730 MM HIGH BASE

#### Standard wood finishes



01. Natural, 02. Coffe Brown, 03. Nutmeg

# 

## Special PF wood finishes



04. White Alabaster, 05. Rock Gray

# TECHNICAL FEATURES

- Fusion ballast of cast iron painted with epoxy dust
- Column of painted steel with epoxy dust
- "Star" cross in die-cast aluminium
- Aluminium plate for glass tops
- 4 PE caps

# **EXTRAS**

- Adjustable feet on request
- Painting in any RAL color
- Exterior outdoor finishing \*
- Transparent polyester coating, anti-fingerprint and matt effect
- Single base cardboard packaging

<sup>\*</sup> see "Warranty, cleaning and maintenance of the products, use and placement of the products"

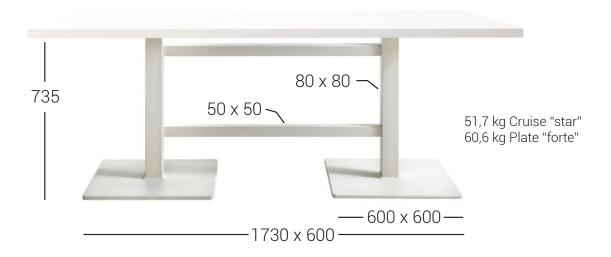
# 110BQ DOUBLE BASE

Cast iron base, composed of two square cast iron ballasts, two columns and two square connecting crossbars. It is equipped with two die cast aluminum crosses or two iron plates, for wide tops

## STANDARD HEIGHTS

dimensions in millimeters

## TOP 2400 x 1000 / 2600 x 1000 \*



## Standard finishes



03. Orange Peel Effect Black

# Industrial paintings



09. Corten, 10. Rust, 11. Graphite Grey, 12. Coal Black, 13. Gunmetal, 14. Burnished Steel

### Special finishes



- 05. Wrinkle White,
- 06. Wrinkle Cappuccino,
- 07. Wrinkle Grey,
- 08. Orange Peel Aluminum

# TECHNICAL FEATURES

- Fusion ballast of cast iron painted with epoxy dust
- Column of painted steel with epoxy dust
- "Star" cross in die-cast aluminium (on demand a reinfored iron plate "forte" for fixing oversized table tops)
- 8 fixed feet

## **EXTRAS**

- Painting in any RAL color
- Exterior outdoor finishing \*
- Transparent polyester coating, anti-fingerprint and matt effect
- Single base cardboard packaging
- \* see "Warranty, cleaning and maintenance of the products, use and placement of the products"

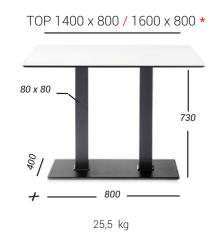
# 105Q B*A*SE

Cast iron base composed of rectangular ballast, columns in square sections, "star" cross in die-cast aluminum or dial in aluminum for glass tops.

# STANDARD HEIGHTS

dimensions in millimeters







## Standard finishes

03

03. Orange Peel Effect Black

## Industrial paintings













## Special finishes



- 05. Wrinkle White,
- 06. Wrinkle Cappuccino,
- 07. Wrinkle Grey,
- 08. Orange Peel Aluminum

<sup>\*</sup> see "Warranty, cleaning and maintenance of the products, use and placement of the products"

#### SOLID BEECH WOOD TUBES FOR 730 MM HIGH BASE

#### TOP 1400 x 800 / 1600 x 800 \*

## Standard wood finishes



01. Natural, 02. Coffe Brown, 03. Nutmeg

# 

## Special PF wood finishes



04. White Alabaster, 05. Rock Gray

# TECHNICAL FEATURES

- Fusion ballast of cast iron painted with epoxy dust
- Columns of painted steel with epoxy dust
- "Star" cross in die-cast aluminium
- Aluminium plate for glass tops
- 4 PE caps

## **EXTRAS**

- Adjustable feet on request
- Painting in any RAL color
- Exterior outdoor finishing \*
- Transparent polyester coating, anti-fingerprint and matt effect
- Single base cardboard packaging

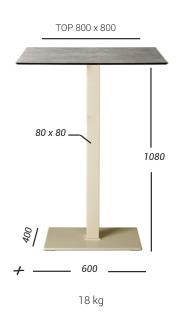
<sup>\*</sup> see "Warranty, cleaning and maintenance of the products, use and placement of the products"

# 105QS B*A*SE

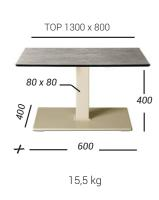
Cast iron base composed of square ballast, column in square sections, "star" cross in die-cast aluminum or dial in aluminum for glass tops.

## STANDARD HEIGHTS

dimensions in millimeters







### Standard finishes

03

03. Orange Peel Effect Black

## Industrial paintings













## Special finishes



- 05. Wrinkle White,
- 06. Wrinkle Cappuccino,
- 07. Wrinkle Grey,
- 08. Orange Peel Aluminum

<sup>\*</sup> see "Warranty, cleaning and maintenance of the products, use and placement of the products"

#### SOLID BEECH WOOD TUBE FOR 730 MM HIGH BASE

TOP 1200 x 800

#### Standard wood finishes



01. Natural, 02. Coffe Brown, 03. Nutmeg

 Special PF wood finishes



04. White Alabaster, 05. Rock Gray

# TECHNICAL FEATURES

- Fusion ballast of cast iron painted with epoxy dust
- Column of painted steel with epoxy dust
- "Star" cross in die-cast aluminium
- Aluminium plate for glass tops
- 4 PE caps

# **EXTRAS**

- Adjustable feet on request
- Painting in any RAL color
- Exterior outdoor finishing \*
- Transparent polyester coating, anti-fingerprint and matt effect
- Single base cardboard packaging

<sup>\*</sup> see "Warranty, cleaning and maintenance of the products, use and placement of the products"

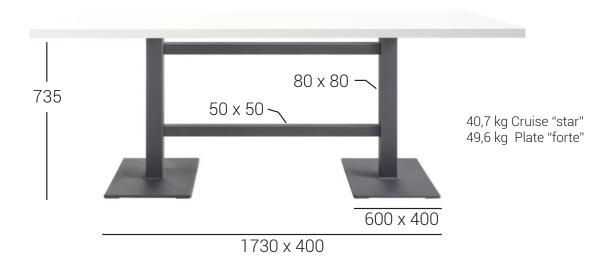
# 105QS DOUBLE BASE

Cast iron base, composed of two rectangular cast iron ballasts, two columns and two square connecting crossbars. It is equipped with two die cast aluminum crosses or two iron plates, for wide tops

## STANDARD HEIGHTS

dimensions in millimeters

## TOP 2400 x 1000 / 2600 x 1000 \*




## Standard finishes



03. Orange Peel Effect Black

#### Special finishes



- 05. Wrinkle White,
- 06. Wrinkle Cappuccino,
- 07. Wrinkle Grey,
- 08. Orange Peel Aluminum

### Industrial paintings



# TECHNICAL FEATURES

- Fusion ballast of cast iron painted with epoxy dust
- Column of painted steel with epoxy dust
- "Star" cross in die-cast aluminium (on demand a reinfored iron plate "forte" for fixing oversized table tops)
- 8 fixed feet

## **EXTRAS**

- Painting in any RAL color
- Exterior outdoor finishing \*
- Transparent polyester coating, anti-fingerprint and matt effect
- Single base cardboard packaging
- \* see "Warranty, cleaning and maintenance of the products, use and placement of the products"